

MECAIR



6 & 8" TANKS WITH 11/2" VALVES

HEADER TANK SOLUTIONS

PRODUCT I FAFI FT

CLEAN AIR SOLUTIONS BY PENTAIR GOYEN MECAIR

Pentair is the global leader in reliable components, from pulse jet valves and pulse cleaning controllers through to certified engineered header tank solutions with or without full immersion valves. Since 1935, through our globally recognized brands Goyen and Mecair, we have provided engineering partnerships to some of the world's leading dust collector manufacturers.

Our valves deliver the most powerful air pulse. These diaphragm valves are designed for baghouses in which reverse pulse jet systems clean the filters, including all bag filters, cartridge filters, envelope filters, ceramic filters and sintered metal fiber filters.

Their tough and reliable design has led to their use in high-performance systems around the world to control the dispersion of noxious substances, improve indoor air quality in workplaces, or prevent harmful dust emissions. Advanced technology makes them suitable for demanding industries and processes, including:

- cement production
- mining applications
- silo and conveyor systems, bulk goods handling
- general industrial dust collection
- improving indoor workplace air quality
- preventing harmful emissions
- in the power industry, protecting boilers and gas turbines from dust particles

With quality being one of core strengths we are accredited with CSA, UL, CE, ATEX and ISO 9001.

We support this process through our specialised software GOCO as part of our consultation and provide additional performance testing and modelling using computational fluid dynamics to ensure we:

- eliminate risk in your systems
- minimise your operating costs
- increase your filter life

Goyen and Mecair's advanced application expertise, along with our wide product range and global reach, has allowed us to maintain our valuable long-term customer partnerships based on innovation, experience and engineering trust.

PRODUCT LEAFLET

The 1.5" port Mecair Full Immersion 512G and 514G Series technologies are high-performance filter cleaning systems delivering high filter cleaning flow rates and precise control of air consumption through the use of a super-responsive diaphragm assembly. These systems are widely implemented throughout industrial air filtration applications as well as for self-cleaning gas turbine intake filter systems. The Full Immersion is available with stainless steel or carbon steel tanks, in a variety of surface treatments, to meet PED or ASME certifications as required.

BENEFITS

- Exceptional service life
- Suitable for bag, cartridge and envelope filters
- Available with remote pilot or integral pilot arrangements
- High-quality precision seal and premium fabric-reinforced Nitrile diaphragm
- Proven longevity under typical operating conditions

TANK CERTIFICATIONS AVAILABLE

- PED 2014/68/EU
- TR CU 032/2013 & TR CU 010/2011
- SELO Certification
- ASME U & UM Stamp + NB
- CRN for all provinces
- AS/NS1200 standard for Design Verification and Registration
- RINA Naval Certification
- DNV Naval Ship Rules Certification
- NR-13
- SI 4295
- SANS 347
- TISI
- MOM

Note: Other tank certifications maybe available upon request





CODES & TECHNICAL CHARACTERISTICS

S6C64G0N04P180M5 Tank size Voltage options (Only if integrally piloted) Dual rating: 110 V DC 220/240 V 50/60 Hz 6" tanks 8" tanks SR Dual rating: 48 V DC Tank size 115 V 50/60 Hz Dual rating: 24 V DC Full immersion tank 48 V 50/60 Hz Dual rating: 12 V DC Valve size and tank 24 V 50/60 Hz 1.5" single-stage valve, 8" tank 12 1.5" dual-stage valve, 8" tank 1.5" single-stage valve, 6" tank 1.5" dual-stage valve, 6" tank Solenoid (Only if integrally piloted) S84 Series М Pitch G FIG valve 135 Minimum for 6" tank Minimum for 8" tank 140 Diaphragm material # valves Nitrile (-40°C; +70°C) N01, N02, etc.

Low temperature, Nitrile membrane, Polyethylene seat, Low temp: -60°C to $+82^{\circ}\text{C}$

PRODUCT LEAFLET

DIAPHRAGM KIT NUMBERS

514G & 564G KIT	512G & 562G KIT
Nitrile: KD514G0	Nitrile: KD512G0
Viton: KD514G1	Viton: KD512G1

CONSTRUCTION FEATURES - VALVE

TOP COVER	Diecast aluminium (E-coat black)
BODY	Diecast aluminium (E-coat black)
PILOT BASE	Aluminium (anodised)
PILOT	Stainless steel
DIAPHRAGM	Refer to options in part number code
DIAPHRAGM SE	AT Nylon (standard)
BOLTS	Stainless steel
DIAPHRAGM BACKING DISK	Stainless steel
DIAPHRAGM SP	PRING Stainless steel

TANK CHARACTERISTICS

CARBON STEEL	-20°C to 110°C
STAINLESS STEEL	-196°C to 93°C
PRESSURE RANGE	1 bar to 8.0 bar
CARBON STEEL – LOW TEMPERATURE	-40°C to 110°C

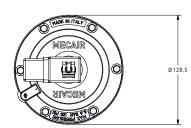
When specifying the system, check temperature and pressure limits for tank, diaphragm and solenoids.

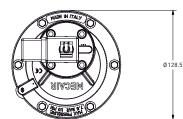
Different temperature ranges may be available; please consult your options with Mecair.

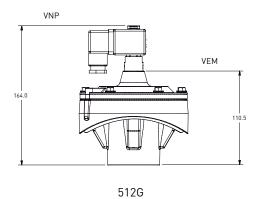
ELECTRICAL CHARACTERISTICS - SOLENOID

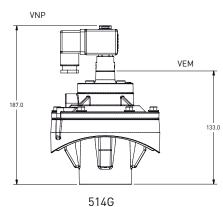
DIN SOCKET CONNECTOR DIN SOCKET SPECIFICATION DIN SOCKET OPTIONAL	PG9 connection EN175301 - 803 / A/ISO 4400 2014/34/EU ATEX II 3GD T6
ISOLATION CLASS DIN SOCKET	VDE 0110 - 1/89
ELECTRICAL PROTECTION	IP65 EN60529
VOLTAGE RANGE	12 V DC 18 W 24 V DC 18 W 48 V DC 18 W 110 V DC 18 W 24 V 50/60 Hz 38/31 VA 48 V 50/60 Hz 41/32 VA 110/127 V 50/60 Hz 63/53 VA 220/240 V 50/60 Hz 46/37 VA

MODEL	PORT	NO.	PRESSURE I	RANGE (BAR)	COIL	KV	CV
	SIZE	DIAPH.	MIN.	MAX.			
VEM512G	11/2"	1	1	8.6	No	51	59
VEM514G	11/2"	2	1	8.6	No	52	60
VNP512G	11/2"	1	1	8.6	Yes	51	59
VNP514G	11/2"	2	1	8.6	Yes	52	60
VEM562G	11/2"	1	1	8.6	No	51	59
VEM564G	11/2"	2	1	8.6	No	52	60
VNP562G	11/2"	1	1	8.6	Yes	51	59
VNP564G	11/2"	2	1	8.6	Yes	52	60



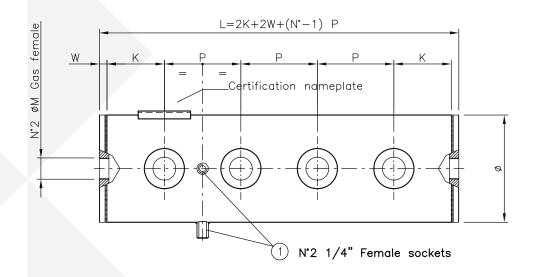




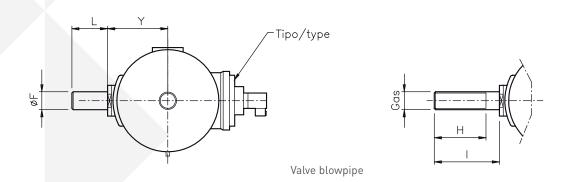


PRODUCT LEAFLET

TANK DIMENSIONS TABLE



				TO BE COMPLETED BY C	USTOMER			
Ø TANK	Ø VALVE	P MIN.	K MIN.	W	ØM	P DISTANCE REQUIRED	N NUMBER OF VALVES	K OPTIONAL
DN6"	11/2"	135	75	12	1"			
DN8"	11/2"	140	75	16	11/2"			

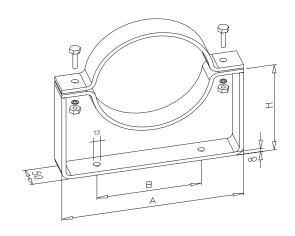


Ø TANK	ØF	Υ	SHORT UNTHREADED	L	LONG UNTHREADED	L	LONG THREADED	Ø G GAS	Н	1
DN6"	48.3	106	TS564	60	TL564	120	TF564	11/2"	110	120
DN8"	48.3	131	TS514	60	TL514	120	TF514	11/2"	110	120

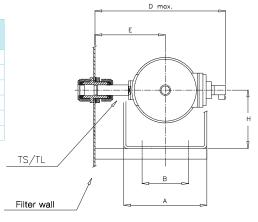
PRODUCT LEAFLET

BRACKET AND OUTLET PIPES CONFIGURATIONS

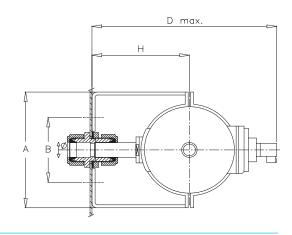
	DN TANK	TYPE OF BRACKET	А	В	Н
	6"	TH06	292	150	200
		TM06	292	150	170
		TB06	292	150	109
	8"	TH08	348	200	270
		TM08	348	200	210
		TB08	348	200	134



DN TANK	TYPE OF BRACKET	VALVE BLOWPIPE	Е	D MAX.	VALVE BLOWPIPE	Е	D MAX.
6"	TH06	TS564	175	425	TL564	212	465
	TM06	TS564	175	425	TL564	212	465
	TB06	TS564	175	425	TL564	212	465
8"	TH08	TS514	210	460	TL514	270	520
	TM08	TS514	210	460	TL514	270	520
	TB08	TS514	210	460	TL514	270	520



DN TANK	TYPE OF BRACKET	D MAX.	VALVE BLOWPIPE	Ø
6"	TM06	420	TS564	1"
0"	TH08	520	TL514	11/2"
0	TM08	460	TS514	11/2"





intended to provide a guideline for the selection and use of our products. Since the conditions under which our products may be used are beyond our control, this information does not imply any guarantee of final product performance and we cannot accept any liability with respect to the use of our products. The quality of our products is guaranteed under our conditions of sale. Existing industrial property rights must be observed.

PL PENTAIR MECAIR HEADER TANK SOLUTIONS 6 + 8in T 1 1_2in V 3517 © 2020 Pentair. All Rights Reserved.